
etallic Ice |



Inspired by Nature, Made Possible by...








shown above: Mist


Buff





Mist





Moon







INSTALLATION AND MAINTENANCE INSTRUCTION FOR GLASS & METAL BLENDS

Usage

It is recommended for interior walls and can be used for shower walls. Do not use for shower floors and in other areas submerged in water.

Installation

Only use adhesives with high adhesion and elasticity, which are especially recommended for installing glass. Make sure to get complete coverage. All substrates should be properly reinforced to be sure there is no movement. For mortar installations, the mortar bed has to be cured (less than 2% humidity) and has to have proper reinforcing. Please refer to the TCNA HANDBOOK for more specific information regarding installation of glass tile.

Adhesives & Grouting

Any type of cement based adhesive & grout is suitable.

Maintenance

Use a non-abrasive cloth and neutral detergents for cleaning. Avoid acid detergents, chemicals and solvents.

*** Glass tile may be susceptible to scratching in handling and installation as well as use. Expect variation of color from production run to production run.***



For Information and samples: 1-800-3-CANCOS customerservice@cancos.com